

# Midstream Integrated Services Terminals – Tanks - Pipelines

November 2022

ENGINEERING SOLUTIONS | PLANT SERVICES | SOFTWARE TOOLS | LEARNING & DEVELOPMENT



### **Outline**

- 1. Becht Profile
- 2. Midstream and Terminal Services
- 3. Examples of problems we can solve
- 4. Turning bad actor tanks into good actor tanks
- 5. Steps toward tank integrity optimization
- 6. Tank integrity optimization tools
- 7. Case Studies



### **A Technical Consulting Group**



#### **BROAD AND DEEP TECHNICAL EXPERTISE TO RELENTLESSLY HELP OUR CLIENTS SUCCEED**



### **Becht Profile**

Becht's Focus is Specialty Consulting to "Help our Clients Succeed" With.....



Proven Becht Methodologies & Tools to add Value



Owner / Operator Perspective



Multi-Disciplinary Problem Solving



"Get it right the first time" Family Business Commitment



- Mechanical Engineering
- Corrosion & Materials
- Instruments & Electrical
- Rotating Equipment
- Strategic Business Planning

#### Highlights

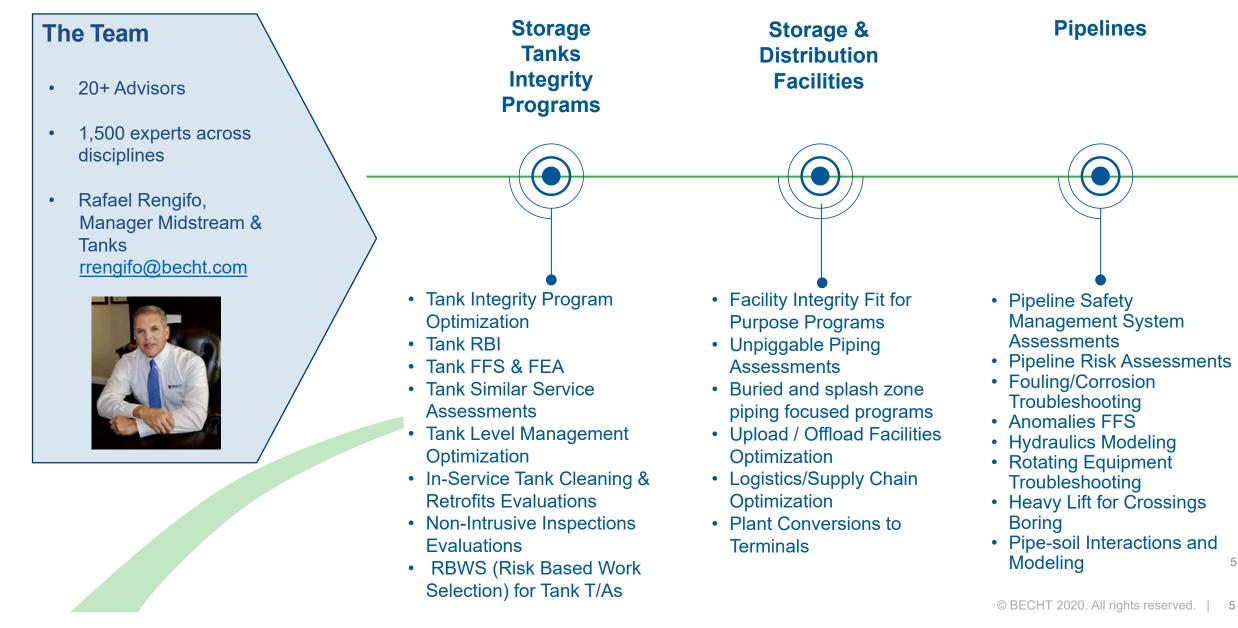
1500+ SME's from senior positions in owner/operators200+ Master Service AgreementsRecent Changes:

- Many SME's joined Becht due to changes at SGS, UOP, BP, EM and others
- Strategic Business Planning & Fired Heater
  Divisions added
  © BECHT 2021. All rights reserved. | 4

- PLANT SERVICES
- Turnaround
- Fired Heaters
- Inspection Planning
- Heavy Lift
- Capital Projects
- Human Performance



### Tanks, Storage & Transportation Facilities



5

### Midstream Terminals Business Objectives Examples

### **Problems we can solve**

- VCU / VRU Bottleneck
- Water Treatment Bottleneck
- Vessel Demurrage
- Storage Availability & Connectivity Bottleneck
- Transmix Management Issues
- Piping Hydraulic Issues
- Rotating Equipment Reliability
- Custody Transfer Issues

### Analysis

- Business Model Definition
- Offloading / Uploading rates
- Connectivity sources & flow rates
- Products to move/storage
- Available vs. projected storage
- Pump's capacity



### Midstream Terminals Operational Excellence Examples

### **Problems we can solve**

- Piping Leaks
  - Inadequate thermal relief
  - Process Induced Fatigue
  - Valve Lineups Gaps
- Compromised Piping Flexibility
- Pumps Performance
- Tank overfill / underfill

### Analysis

- PFDs, P&IDs
- MOC
- DHR
- HAZOP
- Operational Procedures
- Updated Control Logics
- Operators Training
- Tank Level Alarms Updated Calculations



### Midstream Terminals Mechanical Integrity Examples

### **Problems we can solve**

- Unexpected failures in "new" high risk systems
- CUI where insulation is not needed
- New deadlegs created / unaccounted
- Inadequate piping schedule & supports
- New service / changes causing internal corrosion

### Analysis

- RBI
- CUI Program
- Piping Circuits
  - Degradation Mechanisms
  - Spec Breaks
  - CCDs
  - IOWs
- Piping Flexibility Analysis
- Tank Integrity Program Evaluation



### How to turn bad actor tanks into good actor tanks?

- Good Actor Optimized Scenarios are achievable with Proved Processes and Technology
- Bad Actors turning into Good Actors by using freed up resources from the Optimization

#### **Bad Actor Tank**

- No safeguards
- Bottom high corrosion rates
- History of recordable leaks
- Short internal inspections Intervals
- Significant accumulation of sediments
- Significant discoveries in T/A
- Overbudget and extended T/As

#### **Safeguards**

- Design
- Retrofits

#### **On-line / In-service Inspections**

- Robotics
- Critical Zone LRUT

#### **Assessments**

- Similar Service
- RBI

#### **Good Actor Tank**

- All safeguards applied
- Effective underside corrosion control
- High performance internal coating
- Achieving maximum internal inspections intervals
- Tank cleaning effort accurately predicted
- No surprises in T/A
- On budget / On time T/As

# **Steps Toward Tank Integrity Optimization**

#### A. Good actor tanks identification

- Low risk attributes analysis
- RBI and Similar Service
- Regulatory framework

#### **B.** Robotics technology candidates

- High flash point service tanks.
- Roof configurations
- Tanks with light sediments

#### **C.** Risk based repair scope of work

- Repair window / budget vs. next run
- Company risk matrix
- Repairs to mitigate consequences
- Repairs to reduce likelihood

### A+B = Optimized Tank Internal Inspection Interval

### **B+C = Optimized Tank Repair**



# **Tools for Optimization – Similar Service / RBI**

#### Typical instantaneous savings in the first 5 years

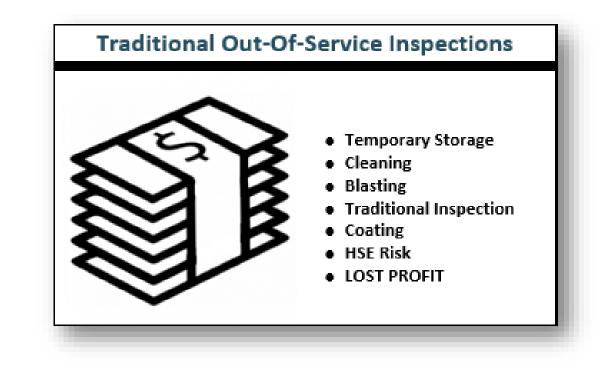
- Internal Inspection Interval extended for at least 10% of the tanks planned to take OOS
- Average saving per deferred tank \$500K
- Tank RBI assessment investment per deferred tank less than 1% of OOS Costs

#### **Risk Profile Across Tank Fleet**

- Relative risk rank for all tanks
- Level Loaded Tank Maintenance
- Operational and Commercial Flexibility

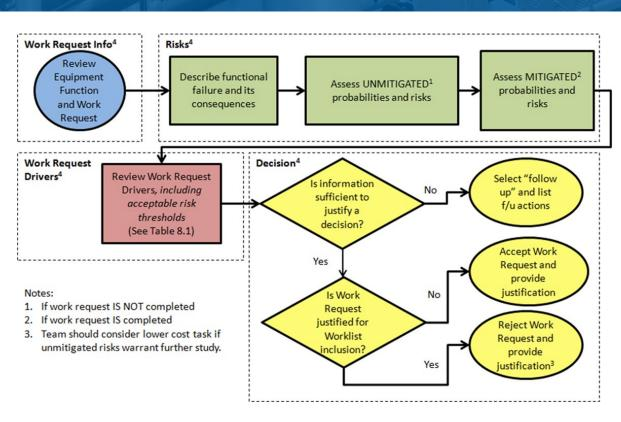
#### **Influence Industry and Regulators**

- Building risk management case studies
- Incorporating new technology options
- Leading industry optimization initiatives




# **Tools for Tank Repair Optimization – RBWS**

- API-653 allows a wide-open range of repair options
- Tank repair scopes typically conservative
  - No data before the outage
  - Conservative approaches from OOS MFL data
  - Not a fit for purpose approach
- Risk Based Work Selection (RBWS) systematic approach to screen repair work
- RBWS Process
  - Relies on Risk to justify tasks
  - Consistency of decision making
  - Results in an optimized and risk-justified worklist
  - Combines risk management, reliability, and financial considerations
  - Resources used cost effectively to mitigate Health, Safety, and Environmental and Financial risks
  - Results documented for leadership and future tank OOS projects



### Tools for Tank Repair Optimization Hydro Exemptions – FFS / FEA



The analysis for hydrotest exemption requires the following steps:

- Detailed FEA model includes all repairs to the shell which are greater than 12"
- Identify regions of the highest hoop and bending stress – near new welds at wall repair and bottom
- Conduct fracture mechanics testing on welded plate samples to determine the toughness of the repaired weld
- 4. Use the stress and the toughness fracture mechanics evaluation
- 5. Evaluate results to establish the hydrotest exemption.





### **Midstream Backup Slides**

- 1. Case Study 1: Remote Terminal Tank Integrity Program Optimization
- 2. Case Study 2: Tank Inspection Optimization
- 3. Case Study 3: Midstream Risk-Based Inspection (RBI) Program
- 4. Case Study 4: Rating Calculations for Midstream Tanks and Vessels
- 5. Case Study 5: Vibration Analysis and Pulsation Study
- 6. Case Study 6: Tank Hydrotest Exemption after Repairs
- 7. Case Study 7: Refining Tanks Conversion to Leasing Terminal Tanks
- 8. Case Study 8: Terminal Emissions Reduction Strategy



### Case Study 1 – Remote Terminal Tank Integrity Program Optimization

A terminal company with tanks in several small islands in the Pacific Ocean was managing tank integrity based on heritage companies and previous owner practices with no consistency and lacking a company policy to address regulatory compliance and risk management. Resulting in a significant tank maintenance backlog compromising operations and maintenance resources. Becht was asked to review their tank program against industry benchmark, and develop fit for purpose polices, standards and processes.

Using experience and the owner/user perspective of our SME's, we assessed key elements of their assets, regulatory framework, risk and new technology. Becht developed risk-based policies which were applied to the existing tanks that were coming due for maintenance and inspection.

The maintenance workload was leveled appropriately within the 5-yr plan, providing flexibility for operations and creating the foundation for a risk based multi decades tank inspection strategy and schedule.

For an investment of about \$60K, this terminal company was able to avoid commerce disruption and avoid \$5MM impact in their maintenance budget in the first year. The company senior leadership was very impressed on how the Becht team was able to work with all levels of the company, understanding and addressing all perspectives into the policies

### **Case Study 2 – Tank Inspection Optimization**

Becht performed a risk-based evaluation on over 90 tanks utilizing the Becht ERP tool. Tanks included in the evaluation were from different facilities around the United States and Canada with many similarities and differences damage mechanisms.

Becht's multi-disciplinary team of Reliability Engineering, Inspection and Mechanical Integrity SMEs customized a library of ERPs to define the regulatory & preventative maintenance tasks for the ASTs.

An aggressive project budget & schedule was met to incorporate findings into budget cycle planning.

Becht was able to extend the inspection interval for 23 ASTs (25% of total ASTs/165 tank years) and identified major repairs or end of life for 29 ASTs.

ata Links History Bes	Desetions   Desertion						
	Practices Scenarios	Actions N	itigation				
Total Eco Risk (k\$):	00		Highest	H/S/E Risk:	B(B-3)		
Show Scenario Inputs							
Add New Upo	ate Copy S	elected	Delete	Clea	r Imp	ort Scen	ario
Damage Mecha	nism	Prob	Lost Prod	HSE	HSE	k\$	HSE
		Failure	Days		Category	Risk	Risk
Select Tank Edge Settler Settlement	ent or Differential	C: Possible	0	C: Possible	3 - Moderate	0.00	C(C-3)
Select Chloride Stress C	rrosion Cracking	B: Unlikely	0	B: Unlikely	4 - Minor	0.00	A(B-4)
Select General Corrosion		B: Unlikely	0	B: Unlikely	3 - Moderate	0.00	B(B-3)
Select Localized Corrosi	n	B: Unlikely	0	B: Unlikely	4 - Minor	0.00	A(B-4)
Select Localized Corrosi	n	B: Unlikely	0	B: Unlikely	4 - Minor	0.00	A(B-4)
Select Chloride Stress C		B: Unlikely	0	B: Unlikely	4 - Minor	0.00	A(B-4)
Select Chloride Stress C	rrosion Cracking	C: Possible	0	C: Possible	5 - Low	0.00	A(C-5)
Select Chloride Stress C	rrosion Cracking	C: Possible	0	C: Possible	5 - Low	0.00	A(C-5)
Select Chloride Stress C	rrosion Cracking	C: Possible	0	C:	5 - Low	0.00	A(C-5)

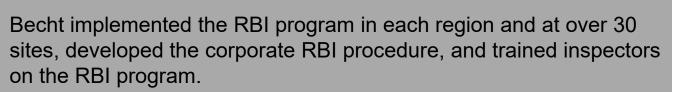
Becht has worked on multiple upstream production units (onshore and offshore) for tens of thousands of equipment tags (tanks, pressure vessels, exchangers, rotating equipment, instruments, HIPPS, electrical, compressors, and infrastructure).



### Case Study 3 - Midstream Risk-Based Inspection (RBI) Program

A midstream operator, operating over 50 facilities in multiple US regions, needed assistance implementing an RBI program of tanks pressure vessels to optimize existing inspection programs and drive consistency between regions/locations.

The Becht team launched pilot projects in each region, developed a corporate RBI program document and work process, and implemented the RBI program at multiple locations over subsequent years.



Becht's innovative approach reduced inspection costs by an estimated 40% over 10 years, reduced unnecessary internal inspections, and collected required PSM data.









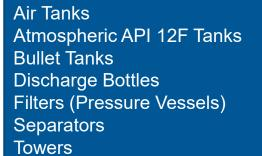
# Case Study 4 – Midstream Vessel and Tank Rating Calculations


85 tanks and pressure vessels lacked complete design and operating information.

Becht was supplied the tabulated information and a large collection of original design documents (U1-A forms, drawings, etc.).

Becht verified or corrected each item's MAWP, MAWT, MDMT, geometry, CA, etc. and added details and Code Calcs for: t(min) for shell & heads, weld E, nozzle reinforcement, etc.

This deep dive into the client's equipment created a clear dashboard for the tanks and vessels that the client can use for both evaluating future operation and spotting deficiencies they need to reconcile. "This project went off wonderfully. We were under pressure to evaluate our equipment and Becht's team accomplished our goals much faster than expected and with great clarity for our engineers."

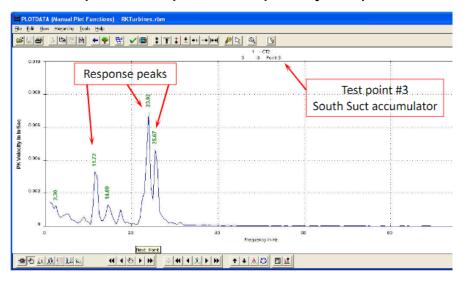







### **Case Study 5: Vibration Analysis and Pulsation Study**

- Becht was hired to provide an evaluation of a pumping system that was experiencing pipe cracking and high vibration at several different locations
- Becht utilized a multidisciplinary approach to perform a pipe stress analysis along with vibration analysis at different points in the system, with the intent to correlate piping vibration frequencies with pump pulsation and running frequencies to determine the root cause.
- The vibration spectrum revealed system natural frequencies closely matched pump natural frequencies and recommendations on pump speed and piping supports were developed to improve frequency responses







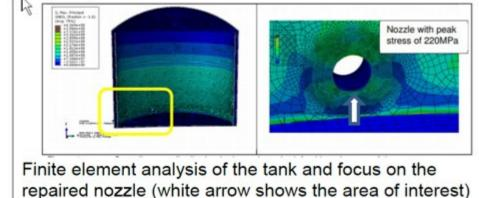
### **Case Study 6: Tank Hydrotest Exemption after Repairs**

An example of the stress analysis for an area that has undergone a significant repair is shown below, a repair was conducted of a large nozzle

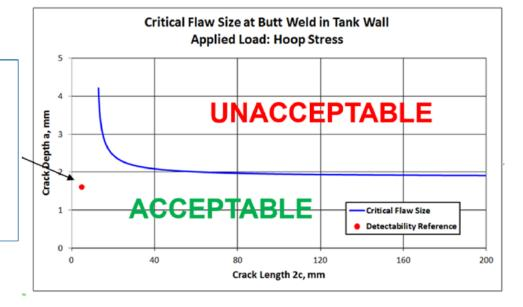
Employing the stress, the estimated welding residual stresses from the repair in combination with the material toughness, the maximum allowable crack sizes can be established.

In this example, the largest flaw that could be missed during the inspection (reference flaw) of 1.5mm in depth and 5 mm in length is compared with the critical crack size curve





The critical crack size line must be greater than the minimum detectable crack during inspection (1.5 x 5mm) **OUTCOME: PASS** 





## Case Study 7 -

### Refining Tanks Conversion to Leasing Terminal Tanks

Refining dedicated tanks were idled in need of significant resources to repair them. A fuel market demand in the area created opportunities to evaluate the use of the idled tanks for the leasing business

Considering the leasing agreement terms, a risk-based evaluation of the idled tanks condition and a fit for purpose evaluation of the repair scopes was conducted in the framework of risk-based work selection process (RBWS)

Optimized repair scopes were aligned with the new products and the intervals between leasing contracts. Also, the implications of applicable regulations to the new business model were considered. Implementation of new technology in service of inspection and repairs was a key element

5 idled tanks were reactivated providing 1MM Bbls storage capacity for the leasing business with \$750M savings in repair scope from original estimates





The "fit for purpose" mindset shift was the key element that allowed us to capture this business opportunity. Consultant's experience and processes were the pillars of this "mindset shift" for

US

### Case Study 8 – Terminal Emissions Reduction Strategy

Environmental regulations on annual limit of emissions were compromising terminal operations and the execution of tank maintenance work

Options on tank maintenance work deferment, using of degassing units and low volatiles coating implementation were evaluated and recommended

Several tank out service inspection and repair projects were deferred based on risk assessments; degassing units were used based on mitigation impact vs. cost and new low volatiles fast cure coating formulas were included in the company specifications

Emissions related to tank maintenance projects were reduced in more than 40% allowing room for terminal operation emissions within the regulation limits





The evaluation of emissions optimization in tank maintenance work not only helped the environmental case, but also increased our awareness of opportunities to optimize tank integrity and maximize tank availability